



ZIMMER+ROHDE








Product data sheet

The plentiful texture of this casual jacquard weave is inspired by the rough landscape of a high mountain range. The soft feel and flowing fall of the natural wool and cotton yarns are in stark contrast to this, giving KATHMANDU a soft cosiness to the room, whether as a window decoration or throw blanket.

Zimmer + Rohde

Kathmandu

ARTICLENUMBER	10893992
COLLECTION	Personal Landscapes
NUMBER OF COLORS	4
CATEGORY	Fabrics
MOTIVE	Small-scale pattern
FABRIC WIDTH	140 cm
EFFECTIVE WIDTH	-
WEIGHT	237 g/m ²
MATERIAL	75% Cotton, 25% Wool
MARTINDALE	-
CARE INSTRUCTIONS	    
ADDITIONAL INFORMATION	-
PROPERTIES / USAGE	-
ACOUSTIC PROTECTION	-
LIGHT FASTNESS (EN ISO 105-B02)	5
DYEING METHOD	piece dyed
PILLING (EN ISO 12945-2)	-
RAPPORTWIDTH	-
RAPPORTHEIGHT	-
MANUFACTURING METHOD	-